

Daily Derivatives & Market Report

CONTENTS

Page No.	Particulars
2	Market Summary
3	Nifty Futures – Derivatives Snap
4	Bank Nifty Futures – Derivatives Snap
5	Activity in Nifty Options
6	What do Nifty Technical suggest
7	Derivative Analysis
8	Disclaimer

Index Trend Analysis

Pivot(Daily)	Close	S2	S1	Pivot	R1	R2	Daily	Weekly	Monthly
Nifty	10793	10734	10763	10814	10844	10895	Sell	Neutral	Neutral
Sensex	35867	35671	35769	35927	36026	36184	Sell	Neutral	Neutral
Nifty Futures	10792	10738	10765	10814	10841	10890	Sell	Neutral	Neutral
Bank Nifty	26790	26666	26728	26824	26886	26982	Sell	Neutral	Neutral
CNX IT	15732	15521	15627	15800	15906	16080	Neutral	Buy	Buy
CNX Midcap	16721	16548	16634	16690	16777	16832	Neutral	Sell	Neutral
CNX Small Cap	5934	5867	5901	5922	5956	5977	Neutral	Sell	Sell



Market Summary

Domestic Indices	Close	Points	% Chg
SENSEX	35867.4	-38.0	-0.1
NIFTY	10792.5	-14.2	-0.1
MIDCAP	14318.4	69.3	0.5
SMLCAP	13689.8	116.5	0.9
BSEFMC	11353.7	38.7	0.3
AUTO	18805.7	-127.4	-0.7
POWER	1828.7	16.9	0.9
REALTY	1796.0	19.5	1.1
BSE IT	15253.9	-157.9	-1.0
BANKEX	30027.4	35.6	0.1
OILGAS	13802.2	175.7	1.3
METAL	10766.6	94.2	0.9

Currency Futures	Close	Pre. Pts	% Chg
27-Mar-19 EUR-INR	81.28	81.70	-0.52
27-Mar-19 USD-INR	71.01	71.51	-0.70
27-Mar-19 GBP-INR	94.64	95.28	-0.67
27-Mar-19 JPY-INR	64.26	64.88	-0.96

Advance/ Decline	Adv	Dec	Un Ch.
NSE	1074	694	94
BSE	1438	1064	148

FII/DII Capital Mkt*	Buy	Sell	Net
FII	12893	9682	3211
DII	5375	10616	(5241)

*NOTE: - FII AND DII data figure is provisional

Market Commentary

Benchmark indices ended lower on the F&O Expiry day, with Sensex and Nifty slipping below their crucial psychological levels of 35,900 and 10,800, respectively. The markets made a firm start of the day, amid a private report indicating that private equity (PE) investments in India witnessed a 36 per cent growth to \$1,325 million despite fall in volume on account of increased follow-on investments last month as compared to a year ago. Trade remained positive for most part of the session, aided by a report that the Ministry of Micro, Small and Medium Enterprises is organizing a programme on Technology Support and Outreach (TECH-SOP) in New Delhi. The objective of the programme is to educate MSMEs and enhance their awareness about latest technological innovation available and sensitize them on the role of technology in creating competitiveness and opportunities. Investors took a note of the commerce ministry's statement that India and countries of the Latin American and Caribbean region have huge potential to boost economic ties in areas like agriculture, health, energy and information technology.

But, volatility which came during noon deals pushed the markets lower to settle in red, on the account of weak cues from global markets. Traders got cautious with Fitch Ratings' statement that government's \$7 billion (around Rs 48,000 crore) fund infusion into public sector banks (PSBs) would not be sufficient to support significantly stronger lending growth.

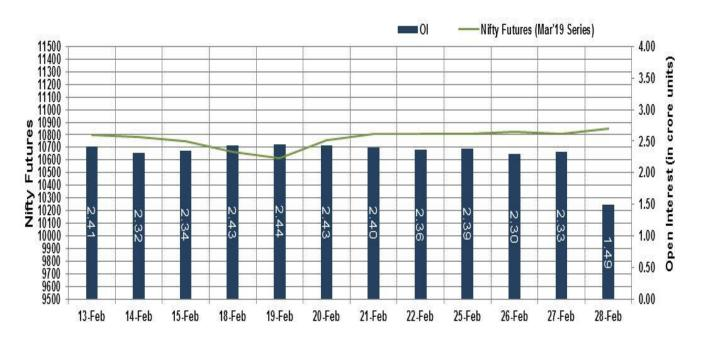
Market Turnover & FII Derivative Data

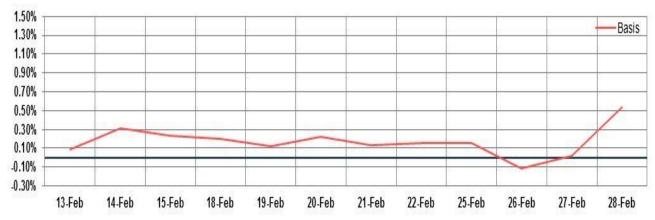
Market TO	Current	Previous	Net%
BSE CASH	2081	2550	(18)
NSE CASH	42785	33809	27
NSE FO	1701134	1477021	15

FII Derivatives	Buy	Sell	Net
Ind. Futures	6986	5771	1215
Ind. Options	196412	194403	2009
Stk. Futures	21173	20564	609
Stk. Options	5169	4530	639



Nifty Futures

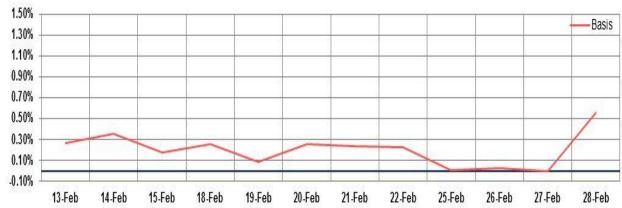




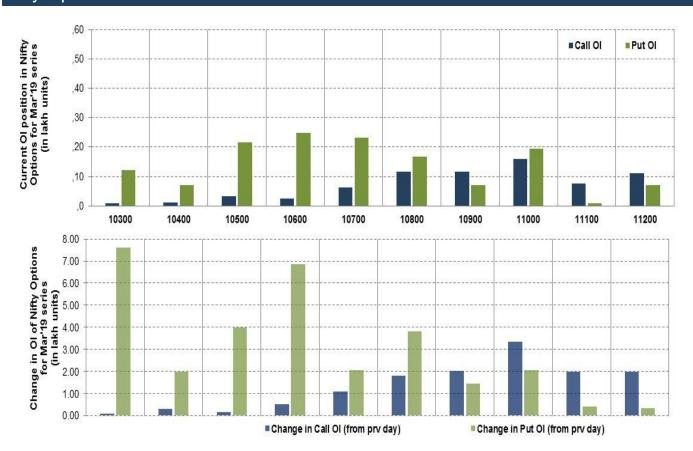


Bank Nifty Futures





Nifty Options



Note – Change in OI of Nifty Options refers to change from previous trading day Source-NSE, SIHL Derivatives Research (Institutional Equities)

- → Among Nifty calls 11,000 SP from the Mar month expiry was the most active call with an addition of 0.33 million in open interest.
- → Among Nifty puts, 10,600 SP from the Mar month expiry was the most active put with an addition of 0.68 million open interests.
- → The maximum OI outstanding for Calls was at 11,000 SP (1.58mn) and that for Puts was at 10,600 SP (2.49mn)



Nifty Technical & Indices Levels



Nifty Cash prices have settled at 10792.50 down by 0.13 percent from the previous close. On the upper side it has resistance of 10850 and 10900 levels, while lower side it has support of 10700 and 10650 levels. Intraday traders should be cautious and take position accordingly.



Fresh Longs ↑ Open Interest ↑ Pr							
Script	Prev. OI	Cur. OI	% Chg. OI	LTP	Price % Chg		
-	-	-	-	-	-		
-	-	-	-	-	-		
-	-	-	-	-	-		
-	-	-	-	-	-		
Short-Covering → Open Interest	Price						
Script	Prev. OI	Cur. OI	% Chg. OI	LTP	Price % Chg		
SRF	246,000	12,500	-94.92	2293.50	2.05		
INDIANB	1,292,000	64,000	-95.05	224.35	1.65		
SIEMENS	321750	13750	-95.73	993.00	1.44		
ADANIPOWER	33520000	1140000	-96.6	48.20	0.94		
Fresh Shorts ↑ Open Interest ↓ P	Fresh Shorts ↑ Open Interest Price						
Script	Prev. OI	Cur. OI	% Chg. OI	LTP	Price % Chg		
-	-	-	-	-	-		
-	-	-	-	-	-		
-	-	-	-	-	-		
-	-	-	-	-	-		
Long Unwinding ◆ Open Interest	↓ Price						
Script	Prev. OI	Cur. OI	% Chg. OI	LTP	Price % Chg		
SOUTHBANK	72,777,630	6,661,341	-90.85	13.15	-0.38		
GODREJIND	309,000	24,000	-92.23	492.85	-1.04		
IDFC	43,032,000	3,102,000	-92.79	36.50	-2.14		
GSFC	1,955,200	94,000	-95.19	90.65	-0.22		

Disclaimer:

The Information provided by SMS or in newsletter or in any document has been prepared by Shah Investor's Home Ltd (SIHL). The Information provided by SMS or in newsletter does not constitute an offer or solicitation for the purchase or sale of any financial instrument or as an official confirmation of any transaction. The information contained herein is from publicly available data or other sources believed to be reliable, but we do not represent that it is accurate or complete and it should not be relied on as such. SIHL or any of its affiliates/ group companies shall not be in any way responsible for any loss or damage that may arise to any person from any inadvertent error in the information contained in this report or SMS. This Information provided by SMS, reports or in newsletter is provided for assistance only and is not intended to be and must not alone be taken as the basis for an investment decision. The user assumes the entire risk of any use made of this information. Each recipient of this Information provided by SMS, report or in newsletter should make such investigation as it deems necessary to arrive at an independent evaluation of an investment in the securities of companies referred to in this information provided by SMS, report or in newsletter (including the merits and risks involved), and should consult his own advisors to determine the merits and risks of such investment. The investment discussed or views expressed may not be suitable for all investors. This information is strictly confidential and is being furnished to you solely for your information.

The information should not be reproduced or redistributed or passed on directly or indirectly in any form to any other person or published, copied, in whole or in part, for any purpose. The information provided by report or SMS is not directed or intended for distribution to, or use by, any person or entity who is a citizen or resident of or located in any locality, state, country or other jurisdiction, where such distribution, publication, availability or use would be contrary to law, regulation or which would subject SIHL and affiliates/ group companies to any registration or licensing requirements within such jurisdiction. The distribution of this Information provided by SMS or in newsletter in certain jurisdictions may be restricted by law, and persons in whose possession this Information provided by SMS or in newsletter comes, should inform themselves about and observe, any such restrictions. The information given or Information provided by SMS, report or in newsletter is as of the date of the issue date of report or the date on which SMS provided and there can be no assurance that future results or events will be consistent with this information. This information is subject to change without any prior notice. SIHL reserves the right to make modifications and alterations to this statement as may be required from time to time. However, SIHL is under no obligation to update or keep the information current.

Nevertheless, SIHL is committed to providing independent and transparent recommendation to its client and would be happy to provide any information in response to specific client queries. Neither SIHL nor any of its affiliates, group companies, directors, employees, agents or representatives shall be liable for any damages whether direct, indirect, special or consequential including lost revenue or lost profits that may arise from or in connection with the use of the information. Past performance is not necessarily a guide to future performance. The disclosures of interest statements incorporated in the Information provided by SMS, report or in newsletter are provided solely to enhance the transparency and should not be treated as endorsement of the views expressed in the report. The analyst for this report certifies that all of the views expressed in this report accurately reflect his or her personal views about the subject company or companies and its or their securities, and no part of his or her compensation was, is or will be, directly or indirectly related to specific recommendations or views expressed in this report.

About Us:

Shah Investor's Home Ltd (SIHL) is an ISO 9001:2008 Certified financial Services Company established in 1994 at Ahmadabad, Gujarat. Customer satisfaction is guaranteed through our diversified product portfolio, professional management and customer first attitude. SIHL was the first broking house in Gujarat with membership in National Securities Depository Ltd (NSDL) and was the first broking name providing services in NSE F&O in Ahmedabad. Today, SIHL ranks among the top most players in Gujarat in retail stock broking area with 45 branches, 350 franchisee across India and providing service to more than 1.25.000 clients.